UNITED STATES SECURITIES AND EXCHANGE COMMISSION

WASHINGTON, DC 20549

FORM 8-K

CURRENT REPORT Pursuant to Section 13 or 15(d) of the Securities Exchange Act of 1934

Date of report (Date of earliest event reported): January 10, 2022

EyePoint Pharmaceuticals, Inc.

(Exact Name of Registrant as Specified in Charter)

Delaware (State or Other Jurisdiction of Incorporation) 000-51122

26-2774444 (I.R.S. Employer Identification No.)

(Commission File Number)

480 Pleasant Street Watertown, MA 02472 Principal Executive Offices, a

(Address of Pri and Zip Code)

(617) 926-5000 Registrant's Telepho lumber, Including Area Code

(Former Name or Former Address, if Changed Since Last Report)

Check the appropriate box below if the Form 8-K filing is intended to simultaneously satisfy the filing obligation of the registrant under any of the following provisions (see General Instruction A.2. below):

Written communication pursuant to Rule 425 under the Securities Act (17 CFR 230.425)

П Soliciting material pursuant to Rule 14a-12 under the Exchange Act (17 CFR 240.14a-12)

Pre-commencement communication pursuant to Rule 14d-2(b) under the Exchange Act (17 CFR 240.14d-2(b))

Pre-commencement communication pursuant to Rule 13e-4(c) under the Exchange Act (17 CFR 240.13e-4(c))

Securities registered pursuant to Section 12(b) of the Act:

Title of	Trading	Name of each exchange
each class	Symbol(s)	on which registered
Common Stock, par value \$0.001	EYPT	The Nasdaq Stock Market LLC

Indicate by check mark whether the registrant is an emerging growth company as defined in Rule 405 of the Securities Act of 1933 (17 CFR §230.405) or Rule 12b-2 of the Securities Exchange Act of 1934 (17 CFR §240.12b-2).

Emerging growth company

If an emerging growth company, indicate by check mark if the registrant has elected not to use the extended transition period for complying with any new or revised financial accounting standards provided pursuant to Section 13(a) of the Exchange Act.

Item 8.01. Other Events.

On January 10, 2022, EyePoint Pharmaceuticals, Inc. (the "<u>Company</u>") issued a press release summarizing its 2022 clinical plans and highlighting recent corporate and clinical achievements. A copy of the press release is attached hereto as Exhibit 99.1 and incorporated by reference herein.

On the same date, the Company posted an updated corporate presentation on its website at www.eyepointpharma.com. A copy of the presentation is filed herewith as Exhibit 99.2 and is incorporated by reference herein.

Item 9.01.	Financial Statements and Exhibits.
(d) Exhibits.	
Exhibit No.	Description
	·
99.1	Press Release of EyePoint Pharmaceuticals, Inc., dated January 10, 2022
99.2	Corporate Presentation, dated January 10, 2022
104	Cover Page Interactive Data File (embedded within the inline XBRL document)

SIGNATURES

Pursuant to the requirements of the Securities Exchange Act of 1934, the registrant has duly caused this report to be signed on its behalf by the undersigned hereunto duly authorized.

EYEPOINT PHARMACEUTICALS, INC.

By:/s/ George O. ElstonName:George O. ElstonTitleChief Financial Officer

Date: January 10, 2022



EyePoint Pharmaceuticals Announces 2022 Clinical Plans and Highlights Recent Corporate and Clinical Achievements

- Updated results from the Phase 1 DAVIO study of EYP-1901 for wet AMD continue to show positive safety and efficacy results out to eight months. Further results to be presented at the February Angiogenesis 2022 virtual meeting –

- Phase 2 study for EYP-1901 in wet AMD expected to initiate in Q3 2022 guided by positive Type C meeting with FDA-

- Announces appointment of Michael C. Pine as Chief Corporate Development and Strategy Officer -

- Record customer demand in Q4 2021 for YUTIQ® and DEXYCU® of approximately 650 and 13,800, units and increases of 16% and 5%, respectively from Q3 2021 -

- DEXYCU alliance with Harrow Health continues EyePoint's pivot to being a retina-focused company -

- Cash and investments of approximately \$210M at December 31, 2021 -

WATERTOWN, Mass, January 10, 2022 (GLOBE NEWSWIRE) – EyePoint Pharmaceuticals, Inc. (NASDAQ: EYPT), a pharmaceutical company committed to developing and commercializing therapeutics to help improve the lives of patients with serious eye disorders, today announced its 2022 clinical pipeline plans and highlighted recent corporate achievements driven by its lead pipeline candidate, EYP-1901, a potential six-month intravitreal treatment targeting wet age-related macular degeneration (wet AMD).

"We are extremely proud of our significant progress and growth in 2021, as we successfully initiated, enrolled and reported positive data for our Phase 1 study of EYP-1901 for wet AMD, positioning the program for multiple Phase 2 trials in 2022 after a positive Type C meeting with the FDA in December and bringing us closer to potentially changing the standard of care for patients," said Nancy Lurker, Chief Executive Officer of EyePoint Pharmaceuticals. "We also significantly improved our balance sheet and ended 2021 with approximately \$210 million in cash and investments, providing us with a strong foundation as we work to expand our pipeline with additional programs."

Ms. Lurker continued, "As we look ahead to 2022, EyePoint is focused on pipeline growth and expansion, with the ultimate goal of improving the lives of patients with serious eye disorders and bringing innovative products to patients in the United States and around the world. We look forward to continued advancement of our programs through clinical development, while also positioning our commercial franchises, DEXYCU® and YUTIQ®, to breakeven in 2022."

2022 Clinical Plans

- Updated eight-month data from the Phase 1 DAVIO study of EYP-1901 for wet AMD has 7 of 17 patients (41%) out to eight months rescue free and continued positive safety profile. Detailed data will be presented on February 12, 2022 at the Angiogenesis 2022 virtual meeting.
- Initiate a randomized, controlled Phase 2 study of EYP-1901 for wet AMD in Q3 2022. The twelve-month wet AMD Phase 2 trial is expected to enroll 144 patients, randomly assigned to one of two doses of EYP-1901(approximately 2mg or 3mg) or aflibercept control with efficacy endpoints of



- change in BCVA (best corrected visual acuity), change in CST (central subfield thickness as measured by OCT), time to rescue and safety.
- Initiate a randomized, controlled Phase 2 study of EYP-1901 in diabetic retinopathy (DR) in 2H 2022.
- Continue investment in clinical and R&D organization to support pipeline expansion and growth.

Recent Company Highlights

Research and Development

Completed a collaborative and positive Type C meeting with the FDA on December 1, 2021, obtaining specific guidance on both Phase 2 and future pivotal studies for EYP-1901.
 Reported positive interim six-month safety and efficacy data from Phase 1 DAVIO study of EYP-1901 for the potential treatment of wet AMD at the American Academy of Ophthalmology annual meeting in November 2021.

Corporate

- Q4 2021 customer demand of approximately 650 units of YUTIQ and 13,800 units for DEXYCU, compared to approximately 560 units and 13,100 units, respectively for Q3 2021.
- Approximately \$210M in cash and investments at December 31, 2021 including over \$230 million in proceeds from two successful follow-on offerings during the year.
- Expanded U.S. commercial alliance with Harrow Health's division ImprimisRx, whereby ImprimisRx will assume full responsibility for U.S. sales and marketing activities of DEXYCU and absorb the majority of EyePoint's DEXYCU commercial organization. EyePoint has retained DEXYCU's NDA, revenue recognition, manufacturing and
- distribution responsibilities for all markets. This transaction continues EyePoint's pivot to being a retina-focused ophthalmology company.
- Strengthened leadership team with the appointment of Dr. Jay Duker, MD, to Chief Operating Officer in November 2021 and Michael C. Pine as Chief Corporate Development and Strategy Officer in January 2022.

About EyePoint Pharmaceuticals

EyePoint Pharmaceuticals (Nasdaq: EYPT) is a pharmaceutical company committed to developing and commercializing therapeutics to help improve the lives of patients with serious eye disorders. The Company's pipeline leverages its proprietary Durasert® technology for sustained intraocular drug delivery including EYP-1901, a potential six-month intravitreal anti-VEGF treatment initially targeting wet age-related macular degeneration. The Company has two commercial products: YUTIQ®, for the treatment of chronic non-infectious uveitis affecting the posterior segment of the eye, and DEXYCU®, for the treatment of postoperative inflammation following ocular surgery. DEXYCU is now sold in the U.S. by ImprimisRx, a division of Harrow Health. EyePoint Pharmaceuticals is headquartered in Watertown, Massachusetts.

EYEPOINT PHARMACEUTICALS SAFE HARBOR STATEMENTS UNDER THE PRIVATE SECURITIES LITIGATION ACT OF 1995: To the extent any statements made in this press release deal with information that is not historical, these are forward-looking statements under the Private Securities Litigation Reform Act of 1995. Such statements include, but are not limited to, statements regarding the use of proceeds for the offering and other statements identified by words such as "will," "potential," "could," "can," "believe," "intends," "continue," "plans," "expects," "anticipates,"



PHARMACEUTICALS "estimates," "may," other words of similar meaning or the use of future dates. Forward-looking statements by their nature address matters that are, to different degrees, uncertain. Uncertainties and risks may cause EyePoint's actual results to be materially different than those expressed in or implied by EyePoint's forward-looking statements. For EyePoint, this includes uncertainties regarding the timing and clinical development of our product candidates, including EYP-1901; the effectiveness and timeliness of clinical trials, and the usefulness of the data; the timeliness of regulatory approvals; the continued impact of the COVID-19 pandemic on EyePoint's business, the medical community and the global economy and the impact of general business and economic conditions; the success of current and future license agreements; protection of our intellectual property and avoiding intellectual property infringement; retention of key personnel; manufacturing risks; and other factors described in our filings with the Securities and Exchange Commission. We cannot guarantee that the results and other expectations to differ materially from the anticipated results or other expectations expressed, anticipated or implied in any forward-looking statement will be realized. A variety of factors, including these risks, could cause our actual results and other expectations to differ materially from the anticipated results or other expectations expressed, anticipated, estimated or projected in the forward-looking statements. You should bear this in mind as you consider any forward-looking statements. Our forward-looking statements speak only as of the dates on which they are made. EyePoint undertakes no obligation to update or revise any forward-looking statement, whether as a result of new information, future events or otherwise.

For EyePoint Pharmaceuticals:

Investors: Christina Tartaglia Stern IR Direct: 212-698-8700 <u>christina.tartaglia@sternir.com</u>

Media Contact: Amy Phillips Green Room Communications Direct: 412-327-9499 aphillips@greenroompr.com <image>

Forward looking statements

Various statements made in this presentation are forward-looking, within the meaning of the U.S. Private Securities Litigation Reform Act of 1995, and are inherently subject to risks, uncertainties and potentially inaccurate assumptions. All statements that address activities, events or developments that we intend, expect, plan or believe may occur in the future, including but not limited to statements about our expectations regarding the potential benefits of our partnerships and strategic alliances with other companies, as well as the timing and clinical development of our product candidates, including EYP-1901; the potential for EYP-1901 as a vital, novel twice-yearly treatment for wet age-related macular degeneration, diabetic retinopathy and retinal vein occlusion; and our longer term financial and business goals and expectations, are forward-looking statements. Some of the factors that could cause actual results to differ materially from the anticipated results or other expectations expressed, anticipated or implied in our forward-looking statements are risks and uncertainties inherent in our business including, without limitation: the effectiveness and timeliness of clinical trials, and the usefulness of the data; the timeliness of regulatory approvals; the extent to which COVID-19 impacts our business; our ability to achieve profitable operations and access to successfully commercial agreements for YUTIQ and DEXYCU in the U.S.; our ability to sustain and enhance an effective commercial infrastructure and enter into and maintain commercial agreements for YUTIQ and DEXYCU; the development of our YUTIQ line extension shorter-duration treatment for non-infectious uveitis affecting the posterior segment of the eye; the success of current and future license agreements, including our agreements with Ocumension Therapeutics and Equinox Science; termination or breach of gradizations, co-promotion partners, and other outside vendors and service providers; effects of guidelines, recommendations and studies; protec

COMPANY OVERVIEW

Pipeline leveraging proven Durasert® technology *

Compelling pipeline focused on retinal disease

- EYP-1901 advancing into phase 2 trials for wet AMD, diabetic retinopathy (DR), and retinal vein occlusion (RVO) after positive phase 1 interim results and positive Type C FDA meeting guidance
- Additional molecules and MOAs under evaluation

Durasert[®] - proven intravitreal (IVT) drug delivery platform

- Sustained local drug delivery
- Constant (zero-order kinetics), stable release of drug in the eye over weeks, months or years
- Safely administered to thousands of patients' eyes across <u>four</u> FDA approved products

Commercial franchises - YUTIQ[®] and DEXYCU[®]

- Positioned to break-even in 2022 as stand-alone franchise
- YUTIQ 50 in Phase 3 study supporting an sNDA filing
- DEXYCU sales and marketing now managed by commercial partner ImpriminsRx as we focus on retina

3 | EYEPOINT PHARMACEUTICALS

*non-erodible

PLATFORM TECHNOLOGY

DURASERT® Proven sustained release intravitreal drug delivery

TECHNOLOGY DURASERT®

Proven safe, sustained intravitreal delivery

- Delivered by a simple, single in-office intravitreal injection
- Continuous, stable release provides consistent and reliable drug delivery over weeks, months, or years


Approved Products

- YUTIQ[®] (2018, EyePoint)
 Posterior Segment Uveitis
- ILUVIEN® (2014, Alimera) DME
- RETISERT® (2005, B&L) Uveitis
- VITRASERT[®] (1996, B&L) -CMV retinitis

Development Candidates

- EYP-1901
 - Wet AMD
 - Diabetic Retinopathy (DR)
 - Retinal Vein Occlusion (RVO)
- YUTIQ[®] 50
 - Posterior Segment Uveitis

Retinal disease focused pipeline



PIPELINE

EYP-1901 – IVT delivery of vorolanib using bioerodible Durasert[®] as a potential six-month treatment

Our goal is nothing short of transforming the treatment of wet AMD, diabetic retinopathy, and retinal vein occlusion PIPELINE





Real World Reality – Even One Missed Injection Can Mean Loss of Vision

AMERICAN ACADEMY OF OPHTHALMOLOGY*

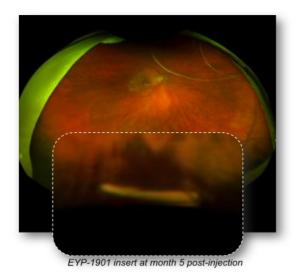
The Effect of Delay in Care among Patients Requiring Intravitreal Injections

Weilin Song, BS,¹ Rishi P. Singh, MD,² Aleksandra V. Rachitskaya, MD³

Study evaluated 1,041 pts getting intravitreal anti-VEGF therapies

- 60% went to scheduled follow up 40% did not
- Conclusion: With frequent injections required for current standard of care, a delay in care of only 5.34 weeks resulted in visual loss
- Sustained release options may give practitioners and patients improved outcomes

EYP-1901 – A Novel Approach to Wet AMD Therapy Vorolanib in Bioerodible Durasert®



9 | EYEPOINT PHARMACEUTICALS

Bioerodible Durasert®:

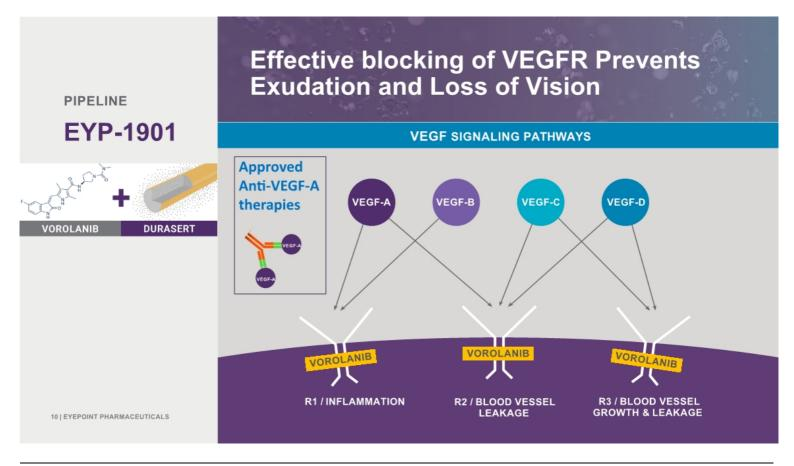
Similar technology used in YUTIQ®, Retisert®, and Vitrasert®

- Polyimide shell removed (used for 3-year duration)
- Bioerodible core matrix remains
- · Initial burst from the surface of implant
- Constant, zero-order kinetic release rate for months

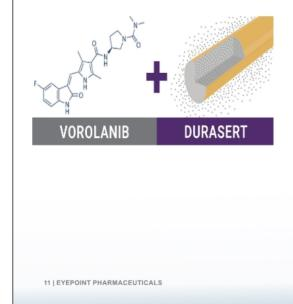
vorolanib

- Receptor-binding, small molecule tyrosine kinase inhibitor (TKI)
- · Activity against all isoforms of VEGF and PDGF
- Oral vorolanib previously studied in a wet AMD ph1 and ph2 programs^{1,2}

Jackson et al. JAMA Ophthalmol 2017
 Cohen MN et al. Br J Ophthalmol. 2021



EYP-1901 – Intellectual Property Overview



USFDA Exclusivity

- Potential 5 years for new chemical entity or 3 years for new clinical investigation
- In-Licensed Patents and Applications
 - US patents expiring in 2027
 - US patent expiring in 2037, and related pending US application
 - Ex-US patents and pending patent applications
- EyePoint Patent Applications
 - International Patent Application (PCT) filed in September 2021
 - US provisional application filed in October 2021

EYP-1901 phase 1 trial interim results

EYP-1901 – DAVIO Phase 1 Study in Wet AMD "Durasert and Vorolanib in Ophthalmology"

6-month interim data summary: All study objectives successfully met



EYP-1901 - DAVIO Phase 1 Study in Wet AMD Open label, Dose Escalation, No Control Arm

Enrollment

- Previously treated wet AMD eyes only
- No exclusion for presence of fluid

NO mandated EYP 1901 retreatments

Criteria for rescue anti-VEGF therapy*:

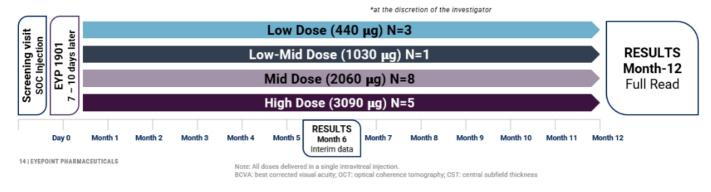
- New fluid > 75 microns (OCT) compared to Day-0
- ≥ 2 lines of BCVA secondary to wet AMD compared to Day-0
- New macular hemorrhage secondary to wet AMD

Primary endpoint: safety

- Interim at month-6
- Full readout at month-12

Secondary endpoints:

- BCVA
- CST as measured by OCT



Screening Characteristics (N=17) and Follow Up Visits			
Mean age, range (years)	77.4 (67–94)		
Female (n, %)	13/17 (76%)		
Mean BCVA, range (ETDRS letters)	69 letters, (38-85)		
Mean CST, range (microns)	299 microns, (204–441)		
Median length of time for wet AMD diagnosis prior to enrollment	17 months		
Mean # of injections per year prior to enrollment	8.76 injections/year		
Follow Up at 6 months	168 out of 170 (99 %) possible post treatment follow up visits performed		

15 | EYEPOINT PHARMACEUTICALS

BCVA: best corrected visual acuity; ETDRS: Early Treatment Diabetic Retinopathy Study; CST: central subfield thickness

EYP-1901 Phase 1 DAVIO Study 6-Month Results: Safety



EYP-1901 – Phase 1 DAVIO Study Primary Endpoint – Safety at 6 months

Positive overall safety data No ocular serious adverse events (SAEs) reported No drug-related systemic SAEs reported

No other reported significant adverse events such as:

- No vitreous floaters
- No endophthalmitis
- No retinal detachment
- No implant migration in the anterior chamber
- No retinal vasculitis
- No posterior segment inflammation

Ocular AEs:

- One eye: mild asymptomatic anterior chamber cell/flare; *Treated with Maxitrol®* eyedrops – resolved in 8 days –no sequelae or recurrence
- One eye: asymptomatic vitreous
 hemorrhage from injection; Observed

17 | EYEPOINT PHARMACEUTICALS

AC, anterior chamber; AE, adverse event; BCVA, best corrected visual acuity; SAE, serious adverse event

EYP-1901 - Phase 1 DAVIO Study Summary at 6 Months - Ocular Safety

Treatment Ocular Adverse Events as Occurring by Subject					
Event	440 µg (n=3)	1030 µg (n=1)	2060 µg (n=8)	3090 µg (n=5)	Total (N=17)
Ocular SAEs	0	0	0	0	0
Dose-limiting toxicity events	0	0	0	0	0
Vitreous floaters	0	0	0	0	0
Endophthalmitis	0	0	0	0	0
Reduction in BCVA ≥10 letters ^a	1	0	1	1	3
Retinal detachment	0	0	0	0	0
Implant migration into AC	0	0	0	0	0
Ocular inflammation	0	0	1	0	1
Elevated IOP	1	0	0	0	1
Post-treatment ocular pain/discomfort	2	0	1	0	3
Progressive disease activity	1	0	2	8	11
Subconjunctival hemorrhage	0	0	3	1	4
Vitreous haze	0	0	0	0	0
Dry eye syndrome OU	1	0	0	0	1
Worsening cataracts OU	0	0	1	0	1
Worsening meibomian gland dysfunction OU	0	0	1	0	1
Silicone oil bubble	0	0	1	0	1
Lid edema	0	0	1	0	1
Ocular discharge	0	0	1	0	1
Vitreous hemorrhage	0	0	0	1	1
Corneal epitheliopathy secondary to dry eye (OS)	0	0	1	0	1
Flame shaped hemorrhage	1	0	0	0	1
Macular hemorrhage	1	0	0	0	1

18 | EYEPOINT PHARMACEUTICALS

All mild-to-moderate
 b. Grade 1/Mild

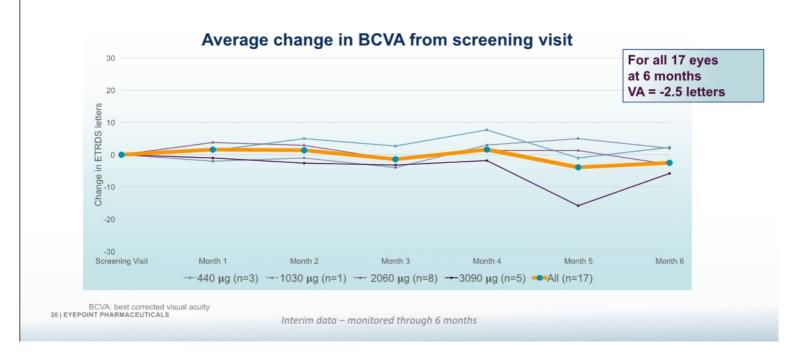
AC anterior chamber; AE, adverse event; BCVA, best corrected visual acuity; OS, left eye; OU; both eyes

EYP-1901 Phase 1 DAVIO Study

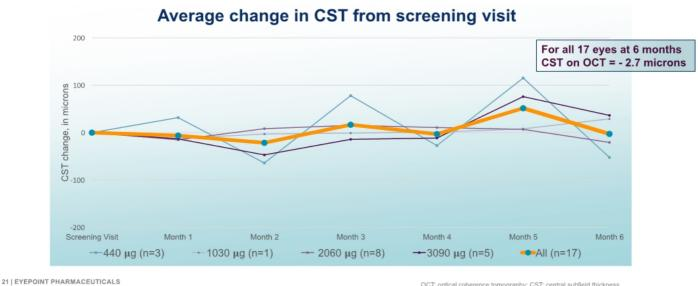
6 Month Results: visual acuity, CST, rescue free rates, and reduction in treatment burden

EYEPOINT





EYP-1901 - Phase 1 DAVIO Study Central Subfield Thickness (CST) Sustainable Anatomical Control & Efficacy

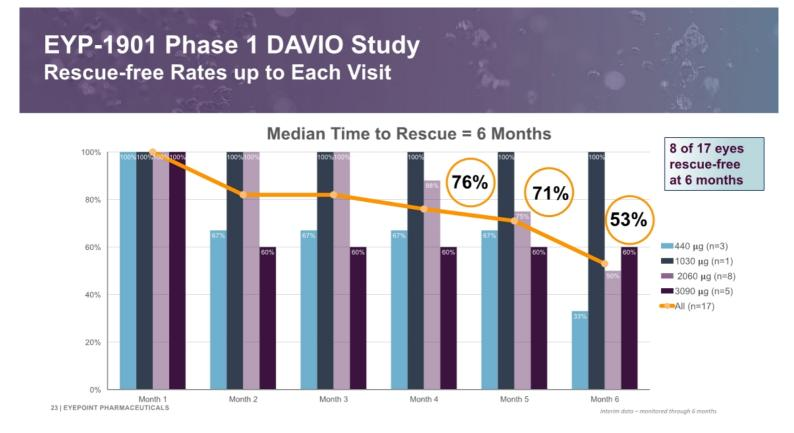


OCT: optical coherence tomography; CST: central subfield thickness Interim data – monitored through 6 months

EYP-1901 Phase 1 DAVIO Study Rescue-free Rates up to Each Visit: Entire Study group

100% 76% 71% 80% 53% 60% ■All (n=17) 40% 20% 0% Month 2 Month 3 Month 4 Month 1 Month 5 Month 6 22 | EYEPOINT PHARMACEUTICALS Interim data - monitored through 6 months





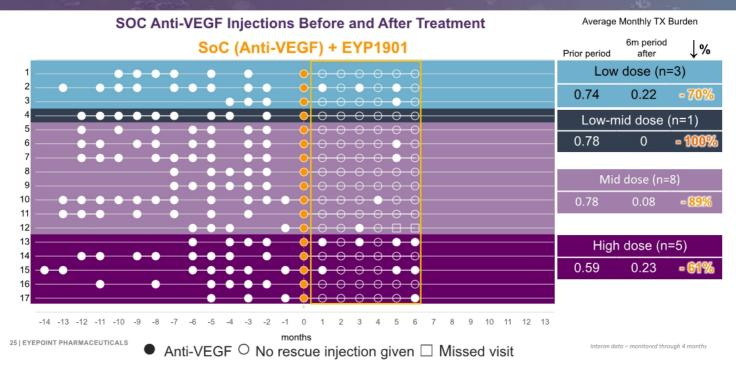
EYP-1901 Phase 1 DAVIO Study Details on Patients (n=9) That Received Rescue Anti-VEGF Therapy Up to six months

Cohort	Subject #	Rescue Visit	Reason	
Low Dose	2	Month 1	Rescued for CST	
Low Dose	3	Month 5	Rescued for CST	
Mid Dose	6	Month 5	Rescued for CST	
Mid Dose	7	Month 5	Rescued for VA	
Mid Dose	10	Month 4	Rescued for CST	
Mid Dose	12	Month 3	Rescued for VA	
High Dose	13	Month 1	new IRF – did not meet criteria	
High Dose	15	Month 1	Rescued for CST	
High Dose	17	Month 6	Rescued for CST	

CST: central subfield thickness; SRF: subretinal fluid; IRF: intra-retinal fluid

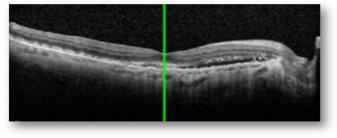
24 | EYEPOINT PHARMACEUTICALS CST's NOT Reading Center Confirmed - Interim data – monitored through 6 months

EYP-1901 Phase 1 DAVIO Study – 6 Month Results Clinically Significant Reduction in Treatment Burden - 79 % for the entire cohort

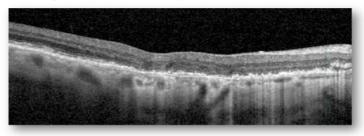


Screening visits prior to treatment

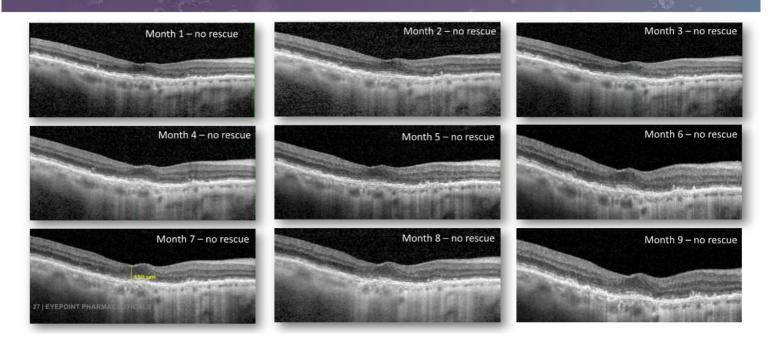
Initial Diagnosis: 9 months prior to enrollment



Screening Visit: 6 anti-VEGF injections prior to enrollment



EYP-1901 Phase 1 DAVIO Study Case 1: Post-Treatment (No Rescues Through Month 9) Low dose cohort (EYP-1901 440 µg)

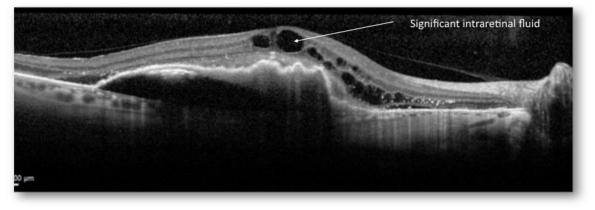


Case 2: Rescued at Month 1 and failure of both SOC and EYP-1901

Low dose cohort (EYP-1901 440 µg)

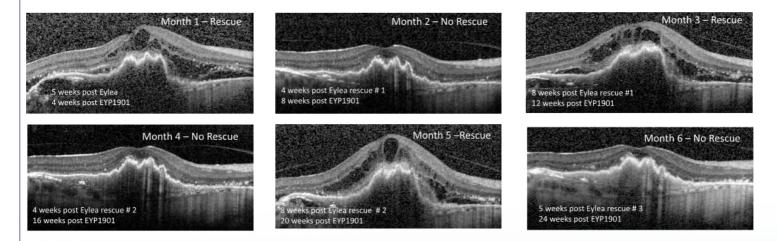
Prior to Treatment

Screening Visit (9 prior anti-VEGF injections)





EYP-1901 Phase 1 DAVIO Study Case 2: Rescued at Month 1 and failure of both SOC and EYP-1901 Low Dose Cohort (EYP-1901 440 μg)



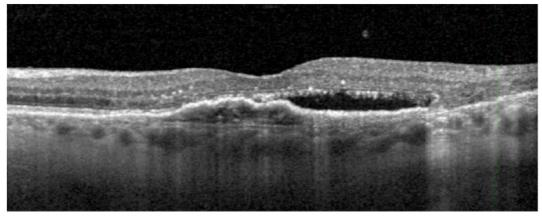
Despite early rescue, EYP1901 still reduced treatment burden by

29 | EYEPOINT PHARMACEUTICALS

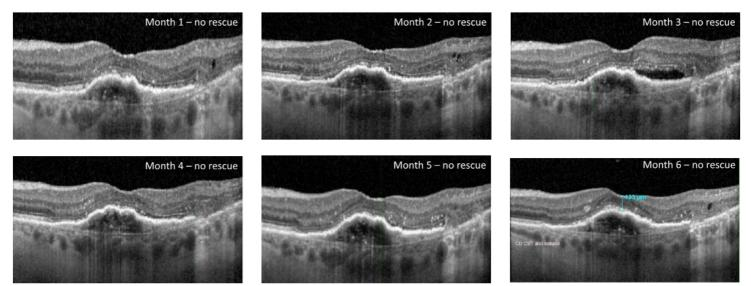
34%

Prior to treatment

Screening Visit (8 prior anti-VEGF injections)



EYP-1901 Phase 1 DAVIO Study Case 3: Post-treatment – New Fluid Doesn't Mean Rescue ! High dose cohort (EYP-1901 3090 µg)



SAFETY

Proof of Concept for bioerodible Durasert and vorolanib in wet AMD

EFFICACY

Positive Safety Data

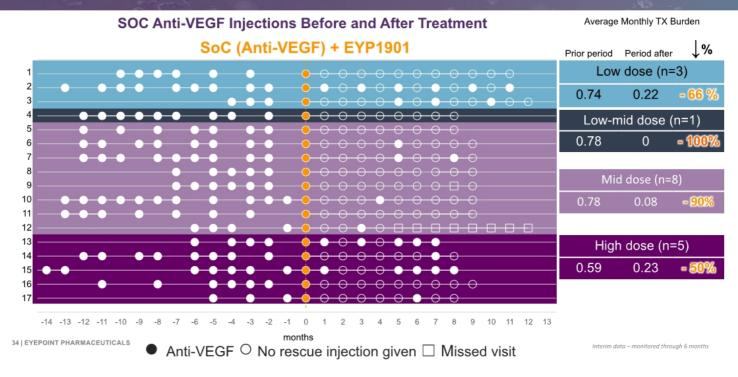
- No ocular SAEs reported
- No drug-related systemic SAEs reported
- Ocular AEs majority mild and to be expected

Positive Efficacy Data:

- Stable VA and OCT
- Median time to rescue: 6 months
- 76 % rescue-free up to 4 months
- 53 % rescue-free up to 6 months
- Clinically significant reduction in treatment burden by 79 %

SAFETY	 Continued Positive Safety Data No ocular SAEs reported No drug-related systemic SAEs reported Ocular AEs - majority mild and to be expected
DURABILITY	7 of 17 (41%) eyes rescue-free through 8-months follow up

EYP-1901 Phase 1 DAVIO Study – January 2022 Update Clinically Significant Reduction in Treatment Burden - 76 % for the entire cohort



PIPELINE

EYP-1901



Phase 2 Plan

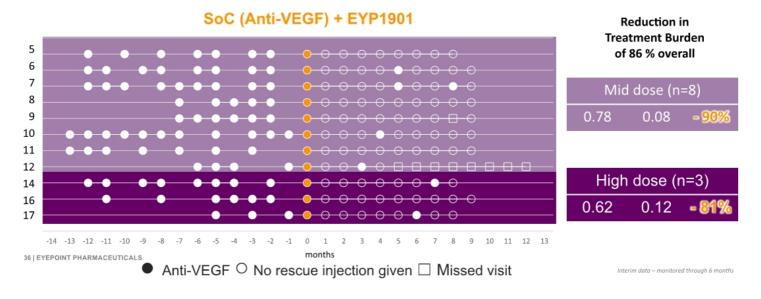
- Positive and collaborative Type C meeting held with FDA in December 2021
 - Obtained guidance on Phase 2 and pivotal studies
- Phase 2 trial in Wet AMD expected to initiate in Q3 of 2022
 - Two doses, randomized and controlled (aflibercept)
 - · Approximately 144 patients across the three arms
 - Anticipate leveraging Phase 1 clinical findings and observations around biomarkers to refine Phase 2 clinical trial design
- Phase 2 trial in Diabetic Retinopathy expected to initiate in 2H 2022



EYP-1901 Phase 1 DAVIO Study Retrospective Sub-Group (N=11) Analysis Based on Entry Criteria and Anticipated Dosing in Phase 2 Wet AMD Study – 86 % reduction in Treatment Burden

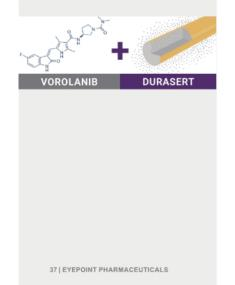
Subgroup Analysis of DAVIO Medium and High Dose Patients - Eliminating the 1-month Rescues

SOC Anti-VEGF Injections Before and After Treatment



PIPELINE

EYP-1901



2022 and Beyond Positioned to Transform the Ophthalmology Landscape

- Paradigm-shifting potential of DURASERT technology now demonstrated with multiple approved drugs and small molecule agents
 - o Ability to utilize technology for small molecule agents with different MOAs
 - Ability to tailor and control dosing frequency for specific indications and patient populations
 - $\circ\;$ Ability to inject multiple implants with a single injection
- Apply new technological enhancements to DURASERT platform to further expand the scope and scale of new indications

FDA approved commercial products



CONTINUOUS CALM IN UVEITIS

Approved for the treatment of chronic non-infectious uveitis affecting the back of the eye

- Commercially launched in U.S. in 2019
- Patent protection to August 2027

Constant and stable release of fluocinolone with Durasert helps prevent uveitis flares for up to 3 years

LICENSE AGREEMENTS

Alimera Sciences, Inc. has rights for non-infectious posterior uveitis in the EMEA Rights for China, Hong Kong, Taiwan, Macau , Korea and certain SE Asia countries licens to Ocumension Therapeutics with a rovalty on sales payable to EvePoint



CONTINUOUS CALM IN UVEITIS

Chronic non-infectious uveitis causes blindness with every flare

60K–100K patients are suffering from uveitis in the U.S.

The need

- Flares can cause blindness
- 30,000 Americans become blind each year because of uveitis
- Uveitis lasts a lifetime and often affects people in middle age
- Conventional treatment is burdensome for patients and caregivers

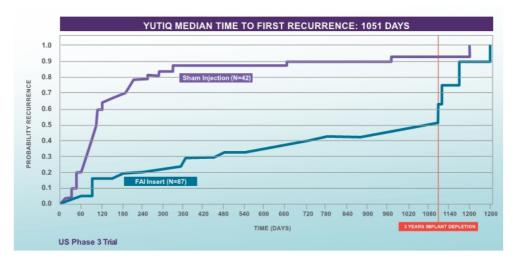
The YUTIQ answer

- 3-year continuous treatment in a single injection that controls flares and preserves eyesight
- Simple administration in the physician's office
 - Gives patients and physicians the confidence that comes with three years of assured compliance



Continuous 3-year delivery limits blindness-causing uveitis flares

Time to recurrence of uveitis within 36 months

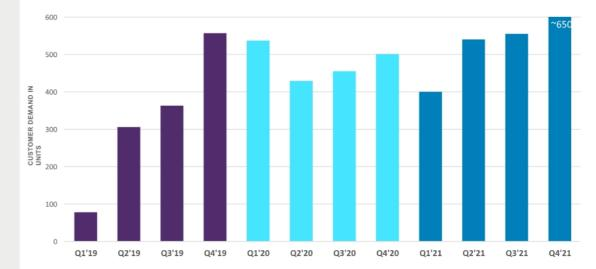


Record customer demand* in Q4 2021

PRODUCTS



CONTINUOUS CALM IN UVEITIS





DEXYCU (dexamethasone intraocular suspension) 9%

TARGET THE SITE

Treatment of inflammation following ocular surgery

Effective January 1, 2022 sales and marketing activities to be managed by our commercial alliance partner ImprimisRX

EyePoint to retain NDA and continue to record revenue and COGS for DEXYCU sales

DEXYCU eligible for Category III CPT code, 0X78T for the administration of a drug into the posterior chamber of the anterior segment of the eye, effective January 1, 2022

Centers for Medicare & Medicaid Services (CMS) extended DEXYCU pass through payment status until December 31, 2022, as part of its Hospital Outpatient Prospective Payment System Final Rule

LICENSE AGREEMENT

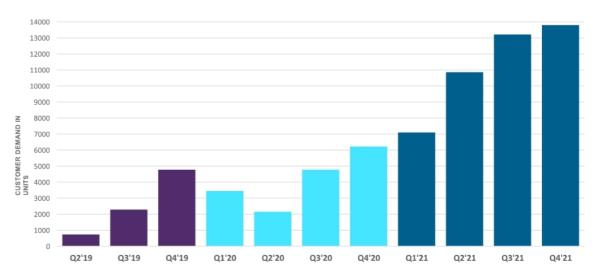
Rights for China, Hong Kong, Taiwan, Macau, Korea and certain SE Asia countries licent to Ocumension Therapeutics with a royalty on sales payable to EyePoint

Record customer demand* in Q4 2021

its purchased by S

PRODUCTS





DELIVERING INNOVATION TO THE EYE

Financial Summary

Solid cash position and growing revenues supporting strong cash runway

- ~\$210 million of Cash on December 31, 2021
- \$38.9 million of debt on December 31, 2021
- \$8.6 million of net product revenues in Q3 2021, a 49% increase over Q3 2020
- \$24.1 million of net product revenues YTD September 30, 2021, a 70% increase over YTD September 30, 2020

